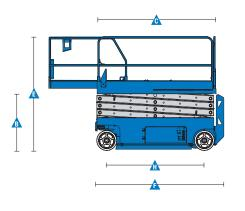
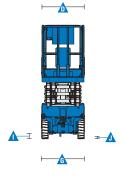
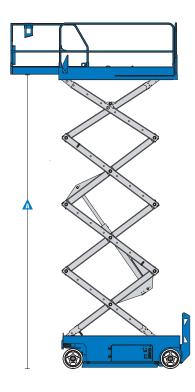


Self-Propelled Scissor Lifts

GS[™]-4047







Specifications

Model	GS-4047	
Measurements	US	Metric
Working height maximum*	45 ft	13.89 m
A Platform height maximum	39 ft	11.89 m
Platform height - stowed	4 ft 5 in	1.34 m
A Platform length - outside	7 ft 5 in	2.26 m
- extended	10 ft 5 in	3.18 m
A Platform width - outside	3 ft 9.3 in	1.15 m
🛕 Height - stowed: folding guardrails	8 ft 4 in	2.54 m
- rails lowered	6 ft 2	1.88 m
🛕 Length - stowed	8 ft	2.44 m
- extended	11 ft	3.36 m
🔥 Width	3 ft 11 in	1.19 m
🛕 Wheelbase	6 ft 1 in	1.85 m
🛕 Ground clearance - center	4 in	0.10 m
 with pothole guards deployed 	0.75 in	1.9 cm
Slide-out platform extension deck	3 ft	0.91 m
Guardrail height	3 ft 7 in	1.10 m
Toeboard height	6 in	0.15 m

Productivity

2	2
550 lbs	249 kg
Full height	
1.9 mph	3.1 km/h
0.5 mph	0.8 km/h
25%	25%
zero	zero
91 in	2.3 m
71/41 sec	
proportional	proportional
dual front wheel	dual front wheel
dual rear wheel	dual rear wheel
15 x 5 x 11 in	38 x 13 x 28 cm
	550 lbs Full height 1.9 mph 0.5 mph 25% 2ero 91 in 71/41 sec proportional dual front wheel dual rear wheel

Power

Power source	24 V DC, 300 Ah (four 12 V, 150 Ah batteries in parallel series)	
Hydraulic system capacity	7.91 gal	36 L

7,185 lbs

Weight***

Base machine	
--------------	--

Standards Compliance

ANSI A92.6, CSA B354.2, CE Compliance, AS 1418.10

3,260 kg

* The metric equivalent of working height adds 2 m to platform height. U.S. adds 6 ft to platform height.
** Gradeability applies to driving on slopes. Gradeability may vary depending on the weight of options installed on machine. See operator's manual for details regarding slope ratings.
*** Weight will vary depending on options and/or country standards.



Self-Propelled Scissor Lifts

GS[™]-4047

Features

Standard Features

Measurements

GS-4047

- 45 ft (13.89 m) working height
- Up to 550 lbs (249 kg) lift capacity

Productivity

- Drive at full height
- · Folding guardrails with full height swing gate
- Smart Link[™] proportional lift and drive
- Platform control with battery charge indicator
- AC power to platform
- · Lanyard attachment points
- Manual platform lowering valve
- Emergency stop at both platform and ground controls
- · Rear wheel multiple disc brakes
- · Front wheel hydraulic dynamic braking
- Manual brake release
- Swing-out component trays
- Pothole guards
- Tilt level sensor with audible alarm
- Descent alarm
- Electronic horn
- Hour meter
- · AC power to platform

Power

- 24 V DC battery pack
- 24 V DC, 300 Ah (four 12 V 150 Ah
- batteries in parallel series)
- Universal 20 amp smart charger

Platform

• 7 ft 5 in x 3 ft 9.3 in (2.26 x 1.15 m) steel platform

• 3 ft 9.3 in (0.91 m) extension deck

Drive

• Dual front wheel drive

Tires

Solid non-marking

Genie United States

Distributed By:

18340 NE 76th Street P.O. Box 97030 Redmond, Washington 98073-9730 Telephone +1 (425) 881-1800 Toll Free in USA/Canada +1 (800)-536-1800 Fax +1 (425) 883-3475

Effective Date: February, 2015. Product specifications and prices are subject to change without notice or obligation. The photographs and/or drawings in this document are for illustrative purposes only. Refer to the appropriate Operator's Manual for instructions on the proper use of this equipment. Failure to follow the appropriate Operator's Manual when using our equipment or to otherwise act irresponsibly may result in serious injury or death. The only warranty applicable to our equipment is the standard written warranty tappicable to the particular product and sale and we make no other warranty, express or implied. Products and services listed may be trademarks, service marks or trade names of Terex Corporation and/or their subsidiaries in the USA and many other countries. Genie is a registered trademark of Terex South Dakota, Inc. © 2015 Terex Corporation.

Options & Accessories Productivity Options

- Air line to platform
- Dual flashing beacons
- Motion alarm • Automotive-style horn

Power Options

• Power inverter (120 V/60 Hz)

